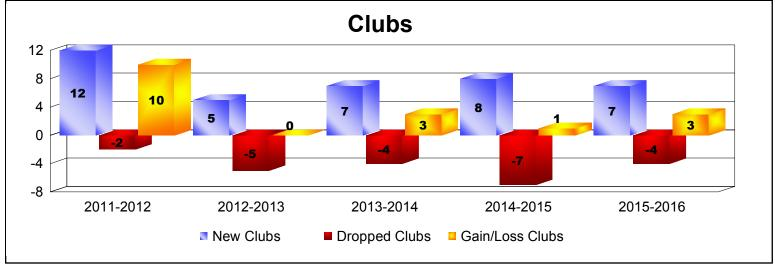
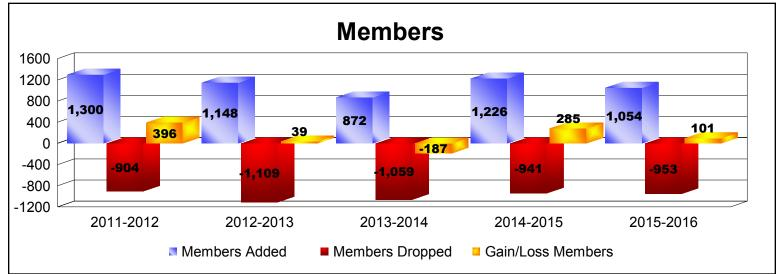
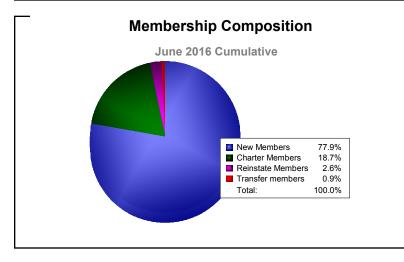
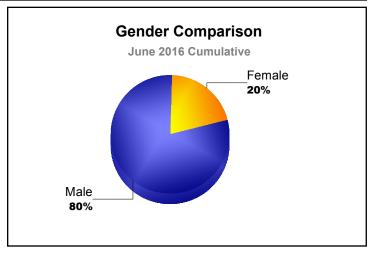
District 324B2 As of June 2016 Cumulative

Year	New Clubs	Dropped Clubs	Gain/ Loss Clubs	New Members	Charter Members	Reinstate Members	Transfer Members	Total Member Added	Total Members Dropped	Gain/ Loss Members
2011-2012	12	-2	10	927	323	42	8	1300	-904	396
2012-2013	5	-5	0	894	153	98	3	1148	-1109	39
2013-2014	7	-4	3	562	239	48	23	872	-1059	-187
2014-2015	8	-7	1	854	243	74	55	1226	-941	285
2015-2016	7	-4	3	821	197	27	9	1054	-953	101
Average	8	-4	3	812	231	58	20	1120	-993	127









MBR0065 Page 1 of 1 9/15/2016 10:43:37AM